

Incorporating Investec Wealth & Investment (UK)

WEEKLY DIGEST | 15 January 2024

# Here We Go Again





John Wyn-Evans Head of Investment Strategy

In the last Weekly Digest of 2023, I looked back at some of the highlights of the year. To get my brain into gear for the first one of 2024, I returned to what I wrote a year ago, and, once of you have read this, there might be a sense of déjà-vu. It's remarkable how similar the main themes are, with the US economic, interest rate and earnings outlook still dominating the conversation, alongside perpetual concerns about the state of the UK and European economies. The recovery potential for China's economy continues to be widely debated. Last year's financial "exogenous shock" risk emanated from a potential shortage of natural gas; this year's relates to shipping disruption in the Red Sea.

Perhaps the main difference is that the opening salvo of 2023 contained no mention of politics. That subject will be very hard to avoid this year, especially in terms of the US Presidential election in November and a highly probable UK General Election. Some commentary suggests that more people in the world will be voting this year than ever before.

I am going to stick my neck out early and say that the result of the UK election could be one of the least impactful (barring some short term uncertainty in the event of a hung Parliament, which is not currently suggested by the opinion polls). For all the tribalism and polarisation on view in global politics today, the main parties facing off in the UK are virtually indistinguishable compared to rivals elsewhere, and it's not as though the winner is going to be blessed with either the economic or fiscal strength to implement radical change. Yes, there will be dramatic headlines and the usual media hype, but, from a financial market perspective, it will probably be something of a non-event for which we should be grateful!

Equity markets came out of the blocks quickly in 2023, with the MSCI All-Countries World Index gaining around 9% by early February. There was an element of "flattering to deceive" in that, because it failed to break sustainably beyond that level until early November. Even so, proponents of the "January Effect", which maintains that markets tend to follow the path of the first month for the full year, could still claim victory, with the index ending the year +20%.

Bearing that in mind, the first couple of weeks of 2024 have been lacklustre. The majority of major indices are around or slightly below their end-December levels, taking a breather after a very strong run during the last nine weeks of 2023. Short positions have been well squeezed, momentum-driven funds have filled their boots and retail investors have swung from maximum bearishness to close to maximum bullishness.

The main influence so far this year has come from the bond and interest rate markets. The final bout of euphoria in December was triggered by the Federal Reserve's meeting in which it acknowledged the peak in the interest rate cycle and opened the door to cutting rates in 2024. This sent the 10-year Treasury yield to a low of 3.79%, which is remarkable when one considers that it brushed 5% in mid-October. The expectation for the level of the Federal Funds (base) rate also tumbled, with the December 2024 projection falling from 4.8% to a current 3.7%.

Given that the current effective Fed Funds rate is 5.33%, that implies six-and-a-half 25 basis point cuts this year, and, as I have commented before, this looks a bit aggressive without further weakness in the economy. Of course, the conspiracy theorists are out in force, claiming that the Fed is going to cut rates at the behest of the Biden administration to help him get re-elected as President. And because the Fed cannot be seen to be doing much as we get closer to the election, it will "go early and go big". I guess anything is possible. But the New Year hangover does suggest some scepticism creeping in, and this has been reflected in the probability of the first cut coming as soon as March being reined back from close to 100% to around 70%. The 10-year Treasury yield has backed up to 3.94%.

There is also a glut of supply to reckon with. The US Treasury will have to issue around \$8 trillion of new paper this year. Even allowing for the replacement of maturing debt, that means over a trillion dollars' worth of net new supply. Remember, it was the prospect of such a wall of issuance that so upset bond investors in October. The Treasury managed that risk quite astutely by issuing more short-dated Treasury Bills than expected to mop up cash during the final quarter of the year, but that could be a harder trick to pull off a second time, and certainly not in perpetuity. As for interest rate futures markets, they are notoriously poor predictive tools. At the beginning of 2022, the futures curve suggested that US interest rates would be around 1% today. It predicted much the same for the Bank of England Base Rate (now 5.25%), and, even more remarkably, had European rates still in negative territory (now 4%). Our current feeling is that markets will have to give back some of that rates optimism in the short term if economic data and corporate earnings remain resilient. That's not an outcome to worry about by any means, but it does mean having to exercise a degree of patience regarding further capital appreciation.

The "failure to relaunch" of China's economy was a feature of 2023, especially given the burst of optimism that followed October 2022's National Party Congress, at which President Xi confirmed his third term in office, and the subsequent abolition of its "zero-Covid" policy, following which the MSCI China Index rose an incredible 59% to its January 2023 peak. It has fallen 29% since then and sentiment is as weak as ever. I mentioned four companies with strong links to China's economy that had rallied aggressively, but they have really struggled since. From a year ago, they are UK-listed Burberry (-42%) and Prudential (-37%) and French Luxury Goods giant LVMH (-14%). The only one to buck the trend was HSBC (+10%), which benefitted from higher interest rates and a steepening yield curve.

That big squeeze in China's equity market is indicative of what can happen should sentiment shift for the better, but there is no sign of that happening today. The economy continues to labour under the shadow of the deleveraging of the real estate sector and the demographic headwind of a rapidly ageing population. The government appears to be in no hurry to apply stimulus.

I should mention that this weekend's election in Taiwan was seen as a potential geopolitical flashpoint. So far, so calm. The ruling Democratic Progressive party prevailed, as expected, but with a reduced share of the vote and the loss of its legislative majority. China, which has ambitions to reintegrate Taiwan, has declared its satisfaction that the DPP (which supports independence) no longer represents the majority of voters. That would seem to reduce any threat of conflict in the shorter term, although this is a situation that remains far from resolved.

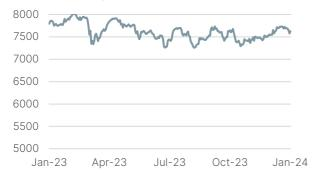
A good get-out clause for any strategist who wishes not to offer hostages to fortune is to maintain that "market outcomes are path dependent". And, at the risk of appearing cowardly, I am going to offer that now. The important thing in terms of managing balanced portfolios is that we assess the probability of various possible outcomes and then construct the portfolios accordingly. There are times to swing the bat hard when valuations and market drivers such as interest rates and corporate profits align favourably. This does not look like such a moment to us, at least in terms of moving our tactical asset allocation far from the benchmark. But that still means one should remain fully invested in accordance with one's risk tolerance. Not taking a strong view does not mean hiding in cash. And, as we saw towards the end of last year, markets can move very quickly and return much more than year's worth of interest in just a few weeks when they get the bit between their teeth.

## **Economic Commentary**

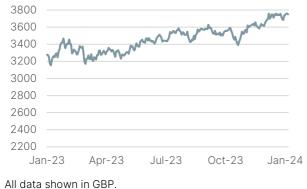
#### FTSE 100 weekly winners

Melrose Industries PLC	4.8%
B&M European Value Retail SA	4.1%
RELX PLC	4.1%
Halma plc	3.9%
Hikma Pharmaceuticals Plc	3.8%
Pershing Square Holdings, Ltd. Public Class USD Accum.Shs	3.4%
Just Eat Takeaway.com N.V.	3.4%

#### FTSE 100 index, past 12 months



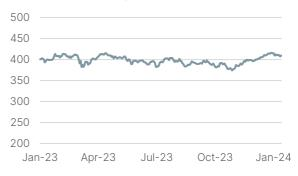
### S&P 500 index, past 12 months



### FTSE 100 weekly losers

Ocado Group PLC	-9.6%
International Distributions Services plc	-7.6%
J Sainsbury plc	-7.2%
Burberry Group plc	-6.7%
Barclays PLC	-6.5%
Standard Chartered PLC	-5.8%
Standard Life Aberdeen	-5.4%

### EuroStoxx 600 index, past 12 months



The information in this document is for private circulation and is believed to be correct but cannot be guaranteed. Opinions, interpretations and conclusions represent our judgement as of this date and are subject to change. The Company and its related Companies, directors, employees and clients may have position or engage in transactions in any of the securities mentioned. Past performance is not necessarily a guide to future performance. The value of shares, and the income derived from them, may fall as well as rise. The information contained in this publication does not constitute a personal recommendation and the investment or investment services referred to may not be suitable for all investors; therefore we strongly recommend you consult your Professional Adviser before taking any action. All references to taxation are based on current levels and practices which may be subject to change. The value of any tax benefits will be dependent on individual circumstances.

#### investecwin.co.uk

Investec Wealth & Investment (UK) is a trading name of Investec Wealth & Investment Limited which is a subsidiary of Rathbones Group Plc. Investec Wealth & Investment Limited is authorised and regulated by the Financial Conduct Authority and is registered in England. Registered No. 2122340. Registered Office: 30 Gresham Street. London. EC2V 7QN. Member firm of the London Stock Exchange.